
CP4430, CP4432, CP4440, CP4442 ROCKET and BRIN Model: Fixture Family: Document Description: Installation Instructions for LED Series Luminaires



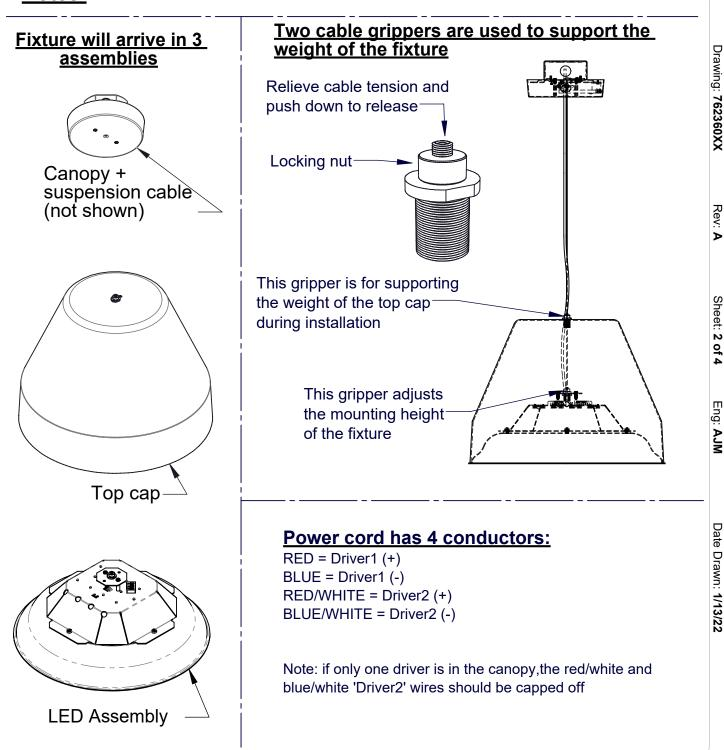
Sheet 4: Fixture canopy mounting

- When using electrical equipment, basic safety precautions should always be followed, including the following:
  Read all instructions carefully before installing and save for future use.
  Make sure all connections are in accordance with the National Electrical Code and local regulations.
  To avoid possible electric shock, be sure the power supply is turned off before servicing or installing the fixture
  Service should be performed by qualified personnel.
  These instructions may not cover all details or variations. If additional information is needed, please contact Visa Lighting.

5	CP4430, CP4432, CP4440, CP4442 ROCKET and BRIN Installation Instructions for
•	LED Series Luminaires

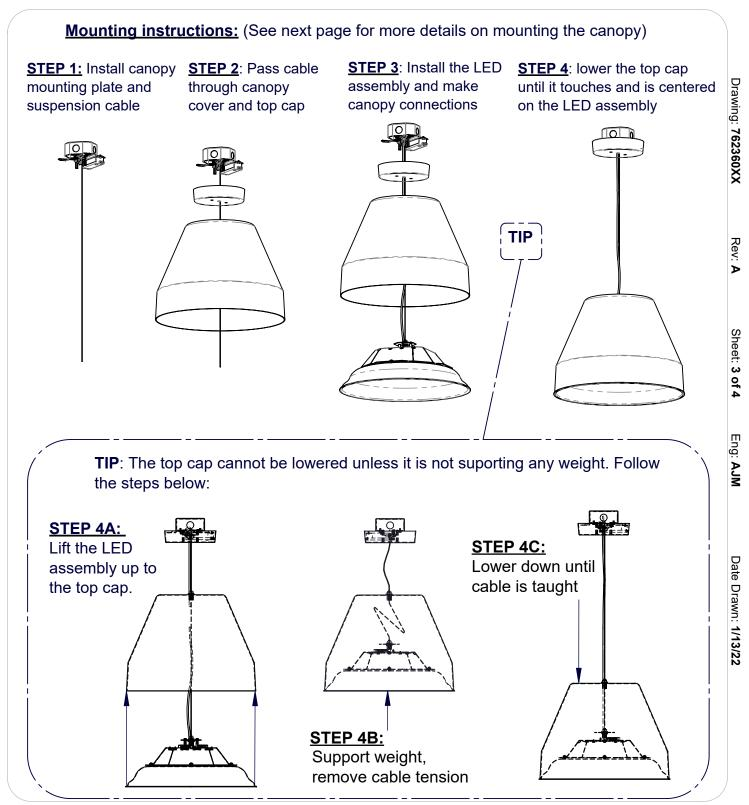
#### Notes:





When using electrical equipment, basic safety precautions should always be followed, including the following:
Read all instructions carefully before installing and save for future use.
Make sure all connections are in accordance with the National Electrical Code and local regulations.
To avoid possible electric shock, be sure the power supply is turned off before servicing or installing the fixture
Service should be performed by qualified personnel.
These instructions may not cover all details or variations. If additional information is needed, please contact Visa Lighting.

CP4430, CP4432, CP4440, CP4442 Model: Fixture Family: ROCKET and BRIN Document Description: Installation Instructions for LED Series Luminaires

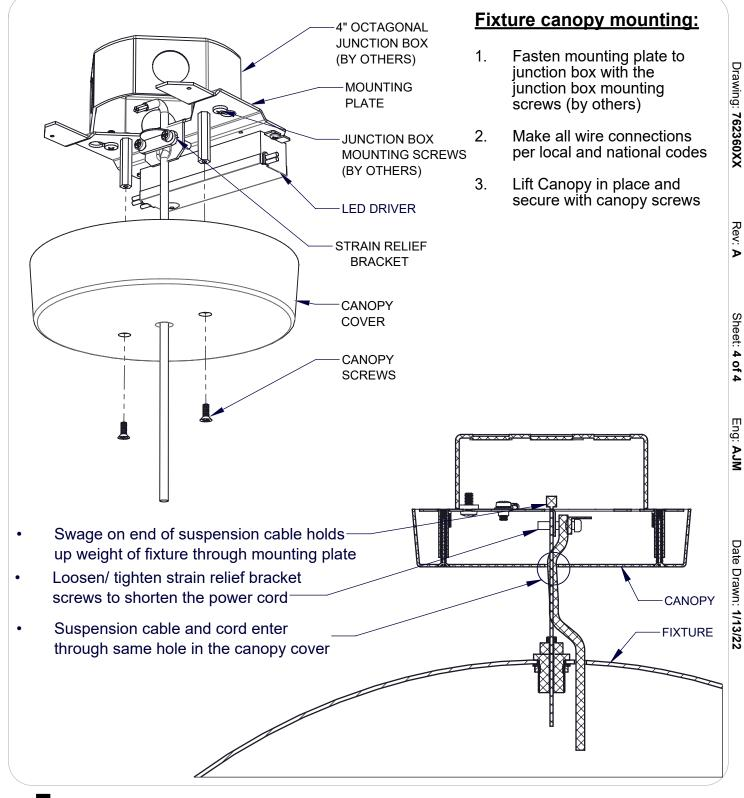


When using electrical equipment, basic safety precautions should always be followed, including the following:
Read all instructions carefully before installing and save for future use.
Make sure all connections are in accordance with the National Electrical Code and local regulations.
To avoid possible electric shock, be sure the power supply is turned off before servicing or installing the fixture
Service should be performed by qualified personnel.
These instructions must environ all details or variations.

• These instructions may not cover all details or variations. If additional information is needed, please contact Visa Lighting.



\ LIGHTING OLDENBURG GROUP COMPANY 1717 West Civic Drive Milwaukee, WI 53209 414-354-6600 **Design Modification Rights Reserved** © Visa Lighting



- When using electrical equipment, basic safety precautions should always be followed, including the following:
- When using electrical equipment, basic safety precautions should always be followed, including the following.
  Read all instructions carefully before installing and save for future use.
  Make sure all connections are in accordance with the National Electrical Code and local regulations.
  To avoid possible electric shock, be sure the power supply is turned off before servicing or installing the fixture
  Service should be performed by qualified personnel.
  These instructions may not cover all details or variations. If additional information is needed, please contact Visa Lighting.