
CB3660 SHIELD™

Curved



Visalighting.com/products/Shield

Type: Project: Location:





DIMENSIONS

Depth is measured from wall to front of fixture

W = Width H = Height D = Depth

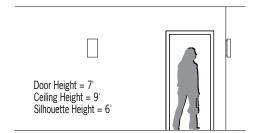
W 8-7/8" (225 mm) H 16" (406 mm) D 4" (102 mm)



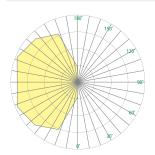
FEATURES

- Integral driver
- Modular design for replacement of LED source and driver
- Mounts to standard electrical junction box (by others) with provided hardware
- Heavy gauge fabricated metal housing
- Front shield features snap lock for easy toolless relamping
- No VOC powder coat paint
- ETL listed for indoor damp locations. Not suited for exterior applications

RELATIVE SCALE DRAWING



PHOTOMETRICS





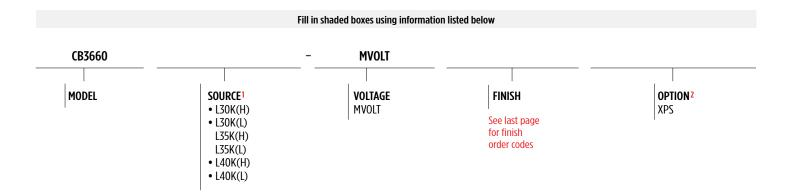






CB3660 SHIELD (cont.)





SOURCE¹ (Select one)

Dimmable 0-10V to 1%, Minimum 80CRI, within 3-step MacAdam

| SOURCE | ССТ | Delivered Lumens | Power (Watts) |
|-----------|-------|------------------|---------------|
| • L30K(H) | 3000K | 1000 | 14 |
| • L30K(L) | 3000K | 700 | 9 |
| L35K(H) | 3500K | 1000 | 14 |
| L35K(L) | 3500K | 700 | 9 |
| • L40K(H) | 4000K | 1100 | 14 |
| • L40K(L) | 4000K | 700 | 9 |

VOLTAGE

| MVOLT | 120-277V, 50/60 Hz |
|-------|--------------------|
|-------|--------------------|

OPTION²

▲ Option availability may be interdependent with Other Options

XPS Express 10 day shipping. Items marked with a bullet (•) are not available with **XPS**

CB3660 SHIELD (cont.)



SHIELD PRODUCT FAMILY

- CB3660 16" Curved
- CB3664 16" Rectangular

See Visalighting.com/products/Shield for more information

SUGGESTED VARIATIONS

· Custom colors

FINISHES

Specify color code when ordering. For accurate color matching, individual paint and finish samples are <u>available upon request</u>. For more information about our finishes visit <u>visalighting.com/finishes</u>

Powder Coat Paint Finishes (Standard)

