CB5500 BLUSH™

28" Sconce



Visalighting.com/products/Blush

Type: Project: Location:





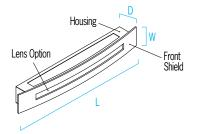


DIMENSIONS

Depth is measured from wall to front of fixture

L = Length D = DepthW = Width

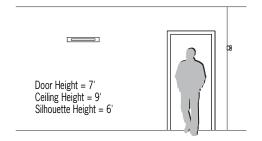
L 28" (711 mm) W 4" (102 mm) D (102 mm)



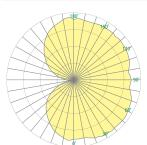
FEATURES

- · Integral driver
- Modular design for replacement of LED source and driver
- Vertical or horizontal mounting
- Mounts over 2x4 standard electrical junction box (by others) with provided hardware (orient j-box horizontally or vertically to match fixture orientation)
- Optional junction box cover (JBC option) available for 4" junction box
- Optional Lumicor® diffuser material available
- No VOC powder coat paint finish; Low VOC clearcoat on metal finishes
- ETL listed for damp locations. Not suited for exterior applications

RELATIVE SCALE DRAWING



PHOTOMETRICS











ETL Listed

5 Year Warranty

CB5500 BLUSH (cont.)

28" Sconce



Fill in shaded boxes using information listed below **CB5500 MVOLT** SOURCE1 **VOLTAGE** LENS OPTION² OPTION(S)3 MODEL FRONT SHIELD HOUSING FINISH • L30K(H) MVOLT **FINISH** • KA DCC • OLIN XPS • L30K(L) See last page See last page L35K(H) • SL for finish for finish L35K(L) Diffuser is matte order codes order codes • L40K(H) white acrylic • L40K(L) if no diffuser option is selected

SOURCE¹ (Select one)

Dimmable 0-10V to 1%, Minimum 80CRI, within 3-step MacAdam

SOURCE	сст	Delivered Lumens	Power (Watts)
• L30K(H)	3000K	1100	15
• L30K(L)	3000K	700	10
L35K(H)	3500K	1100	15
L35K(L)	3500K	700	10
• L40K(H)	4000K	1100	15
• L40K(L)	4000K	750	10

VOLTAGE

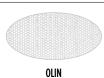
MVOLT 1	120-277V, 50/60 Hz

LENS OPTION²

Diffuser is matte white acrylic if no diffuser option is selected

• KA	Kauri Lumicor	
• OLIN	Oyster Linen Lumicor	
• SL	Silver Spun Lumicor	







OPTIONS³ (Multiple Selections Allowed)

▲ Option availability may be interdependent with Other Options

DCC	Damp clear coat for metal finishes (required for 5 year warranty when used in damp locations)	
XPS	Express 10 day shipping. Items marked with a bullet (•) are not available with XPS	

CB5500 BLUSH (cont.)

28" Sconce



BLUSH PRODUCT FAMILY

- CB5500 28" Sconce
- CB5502 40" Sconce
- CB5504 52" Sconce

See Visalighting.com/products/Blush for more information

SUGGESTED VARIATIONS

- Different Lumicor insert
- Remove windows
- · Increase fixture length
- Custom color or material

FINISHES

Specify color code when ordering. For accurate color matching, individual paint and finish samples are <u>available upon request</u>. For more information about our finishes visit <u>visalighting.com/finishes</u>

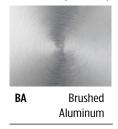
Powder Coat Paint Finishes (Standard)



Alternative Metal Finishes (Premium)



Metal Finish (Premium)



This document contains information which is the property of Visa Lighting, and may not, in whole or in part, be duplicated, disclosed, or used for design or manufacturing purposes without the prior written permission of Visa Lighting. ©Visa Lighting. Design Modification Rights Reserved. Visa Lighting reserves the right to change specifications for product improvement without notification.