
CM1982-W SYMMETRY[™] 23" General Use — White

Project:

VISA LIGHTING

VisaLighting.com/products/Symmetry

Location:



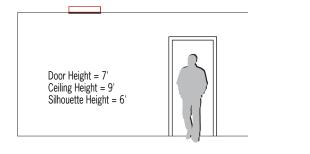


DIMENSIONS

Type:

DIA = Dia	ameter	RD = Recessed Depth	RW = Recessed Width
DIA RD RW	22-7/8" 6-1/2" 23-1/2"		RW
5" 1-1/2"	Si	de View	DIA
			Lens Frame

RELATIVE SCALE DRAWING

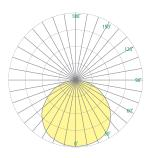


FEATURES

- Integral driver located within the housing and accessible from below the ceiling
- Chicago Plenum certified (suspended grid mount only)
- Optional 90+ CRI (delivered lumens reduced by 5%)
- Remote emergency driver
- Suitable for drywall/sheetrock or T-bar grid system (see installation instructions)
- Suitable for insulation contact
- Recyclable aluminum housing
- Frosted acrylic lens uniquely formed in a gentle concave profile with graceful, shallow dome in the center (patent pending)
- Antimicrobial finishes (no VOC) on all interior and exterior painted surfaces
- ETL listed for damp locations. Not suited for exterior applications

PHOTOMETRICS

VisaLighting.com

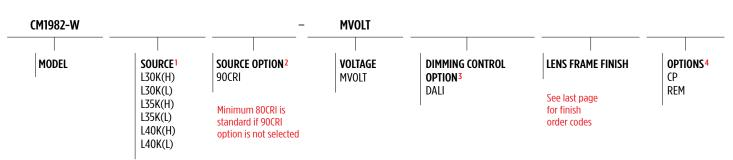




CM1982–W SYMMETRY (cont.) 23" General Use – White

VISA LIGHTING

Fill in shaded boxes using information listed below



SOURCE¹ (Select one)

VOLTAGE

	MVOLT	120-277V, 50/60 Hz
--	-------	--------------------

Dimmable 0-10V to 1%
Minimum 80CRI, within 3-step MacAdam

Source CCT		Delivered Lumens	Power (Watts)		
L30K(H)	3000K	4900	61		
L30K(L)	3000K	2900	35		
L35K(H)	3500K	5000	61		
L35K(L)	3500K	3000	35		
L40K(H)	4000K	5100	61		
L40K(L)	4000K	3000	35		

347V available upon request

SOURCE OPTION²

Minimum 80 CRI within 3-step MacAdam is standard if option is not selected						
90CRI	Color rendering index minimum 90, minimum R9 value of 50 (delivered lumens reduced by 5%)					

DIMMING CONTROL OPTION³

DALI	Control via DALI protocol, dimming to minimum 1%
------	--

OPTIONS⁴ (Multiple selections allowed)

СР	Chicago Plenum Certified (suspended grid installation only)					
REM	Remote emergency driver, 10W output for 90 minutes					

CM1982-W SYMMETRY (cont.) 23" General Use — White



SYMMETRY PRODUCT FAMILY

Behavioral Health –	CM1976-W — 45"					
Overbed	CM1986-W — 23"					
Behavioral Health –	CM1978-W — 45"					
General Use	CM1988-W — 23"					
Behavioral Health –	СМ1978-Т — 45"					
Tunable	См1982-Т — 23"					
Overbed	CM1970-W — 45" CM1980-W — 23"					
General Use	CM1972-W — 45" CM1982-W — 23"					
Tunable	СМ1972-Т — 45" СМ1988-Т — 23"					

See Visalighting.com/Products/Symmetry for more information

FINISHES

Specify color code when ordering. For accurate color matching, individual paint and finish samples are available upon request. For more information about our finishes visit visalighting.com/finishes

Powder Coat Paint Finishes (Standard)

AGGY	Agate Grey	ALGN	Alpine Green	BJBG	Baja Beige	BMAT	Bronze Matte	BRNZ	Bronze	BSIL	Blade Silver	CVBL	Cove Blue
DEOR	Deoro Gold	GLWT	Glacier White	GSIL	Graphite Siver	HRGR	Harbor Grey	JTBK	Jet Black	OCBL	Ocean Blue	SHGR	Shoreline Grey
SBGN	Sagebrush Green	SLGR	Slate Grey	SSTP	Sierra Taupe	TRCN	Terracotta Canyon	TRWT	Traffic White	VBLK	Velvet Black	VNRD	Vineyard Red

This document contains information which is the property of Visa Lighting, and may not, in whole or in part, be duplicated, disclosed, or used for design or manufacturing purposes without the prior written permission of Visa Lighting. ©Visa Lighting. Design Modification Rights Reserved. Visa Lighting reserves the right to change specifications for product improvement without notification.