OW2484 PASSAGE™

Mullion Mount with Remote Power Supply



Visalighting.com/products/Passage

Type: Project: Location:





DIMENSIONS

Depth is measured from wall to front of fixture

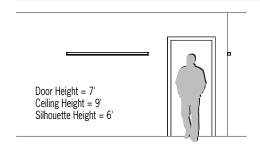
L = Length H = Height D = Depth

L 72" (1829 mm)
H 2-1/2" (64 mm)
D 2-1/2" (64 mm)

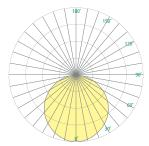
FEATURES

- High or low lumen output
- Luminous or Forward Throw output
- Modular design for replacement of LED source or driver
- Remote power supply included (suitable for indoor, Type IC)
- Optional dual circuit switching
- IP65 rated
- Bracket mounting system simplifies installation and maintenance
- Window mullion mount; minimum mullion width 2.5"
- Tamper resistant fasteners
- Polycarbonate diffuser
- No VOC powder coat paint finish; metal based sublimated wood look finish
- ETL Listed for wet location mounting 4' above grade

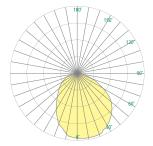
RELATIVE SCALE DRAWING



PHOTOMETRICS



LUM (Luminous Lens)



FT (Forward Throw Optic)









800-788-VISA VisaLighting.com

OW2484 PASSAGE (cont.)

Mullion Mount with Remote Power Supply



Fill in shaded boxes using information listed below 0W2484 MVOLT OPTION³ MODEL SOURCE1 **VOLTAGE** OPTIC² FINISH DS L30K(H) MVOLT LUM See last page L30K(L) FT for finish L35K(H) order codes L35K(L) L40K(H) L40K(L)

SOURCE¹ (Select one)

Dimmable 0-10V to 1%, Minimum 82CRI, within 3-step MacAdam

Source	ССТ	Delivered Forward Throw Lumens	Delivered Luminous Lumens	Power (Watts)
L30K(H)	3000K	4100	2900	60
L30K(L)	3000K	1800	1300	27
L35K(H)	3500K	4100	2900	60
L35K(L)	3500K	1800	1300	27
L40K(H)	4000K	4100	2900	60
L40K(L)	4000K	1800	1300	27

VOLTAGE

MVOLT	120-277V, 50/60 Hz

OPTIC² (Select one)

LUM	Luminous Lens	
FT	Forward Throw Optic	

OPTION³

A Option availability may be interdependent with Other Options

DS	Dual circuit switching (includes 2 drivers).	
	Lumen output and wattage is split in half for each circuit	

PATH OF EGRESS - LUMINOUS LENS



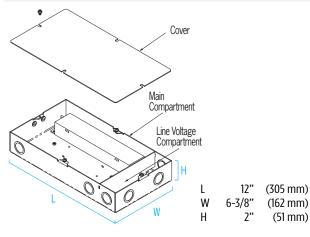
OW2484 –H Downlight, Mounted at 10' AFF, .70 light loss factor used

PATH OF EGRESS - FORWARD THROW

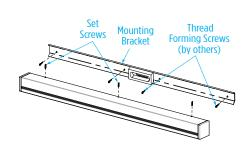


OW2484 –H Downlight, Mounted at 10' AFF, .70 light loss factor used

REMOTE POWER SUPPLY ENCLOSURE



MULLION MOUNTING DETAIL



OW2484 PASSAGE (cont.) Mullion Mount with Remote Power Supply



PASSAGE PRODUCT FAMILY

- OW2480 37" Mullion Mount with Remote Power Supply
- OW2482 37" Junction Box Mount with Integral Power Supply
- OW2484 72" Mullion Mount with Remote Power Supply
- OW2486 72" Junction Box Mount with Integral Power Supply

See <u>Visalighting.com/products/Passage</u> for more information

SUGGESTED VARIATIONS

Custom colors

FINISHES

Specify color code when ordering. For accurate color matching, individual paint and finish samples are <u>available upon request</u>. For more information about our finishes visit <u>visalighting.com/finishes</u>

Powder Coat Paint Finishes (Standard)

