CM1988-W SYMMETRY

Behavioral Health/High Abuse — 23" General Use - White



VisaLighting.com/products/Symmetry

Type: Project: Location:





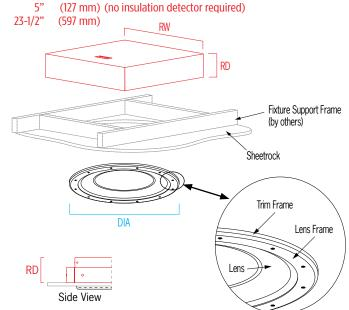


DIMENSIONS

DIA = Diameter RD = Recessed Depth RW = Recessed Width

23-1/2" (597 mm)

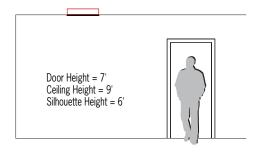
RD RW



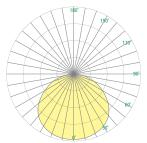
FEATURES

- Integral driver located within the housing and accessible from below the ceiling
- Remote emergency driver
- Optional 90+ CRI (delivered lumens reduced by 5%)
- Suitable for insulation contact
- High Abuse lens and frame features 3/16" thick, high impact clear polycarbonate secured with tamper resistant fasteners; tested to >100 joules impact
- Ligature resistant; sheetrock/drywall installation (see installation instructions), not suited for grid ceiling installation
- Recyclable aluminum housing
- Frosted acrylic lens uniquely formed in a gentle concave profile with graceful, shallow dome in the center (patent pending)
- No VOC powder coat paint finish
- Antimicrobial finishes (no VOC) on all interior and exterior painted surfaces
- ETL listed for damp locations. Not suited for exterior applications

RELATIVE SCALE DRAWING



PHOTOMETRICS

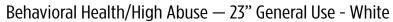








CM1988-W SYMMETRY (cont.)





Fill in shaded boxes using information listed below CM1988-W **MVOLT** DIMMING CONTROL³ OPTION4 MODEL SOURCE1 **SOURCE OPTION² VOLTAGE LENS FRAME** 90CRI **FINISH** L30K(H) MVOLT DALI REM L30K(L) L35K(H) See last page for finish Minimum 80CRI is L35K(L) order codes standard if 90CRI L40K(H) option is not selected L40K(L)

SOURCE¹ (Select one)

Dimmable 0-10V to 1%

Minimum 80CRI, within 3-step MacAdam

Source	сст	Delivered Lumens	Power (Watts)		
L30K(H)	3000K	4400	61		
L30K(L)	3000K	2600	35		
L35K(H)	3500K	4500	61		
L35K(L)	3500K	2700	35		
L40K(H)	4000K	4600	61		
L40K(L)	4000K	2700	35		

³⁴⁷V available upon request

SOURCE OPTION²

Minimum 80 CRI within 3-step MacAdam is standard if option is not selected

90CRI	Color rendering index minimum 90, minimum R9 value of 50
	(delivered lumens reduced by 5%)

DIMMING CONTROL OPTION3

Dimmable 0-10V to 1% is standard if DALI option is not selected

▲ Option availability may be interdependent with Voltage, Source or Other Options

DALI	Control via DALI protocol, dimming to minimum 1%
------	--

OPTION4

REM Remote emergency driver, 10W output for 90 minutes

VOLTAGE

MVOLT	120-277V, 50/60 Hz

CM1988-W SYMMETRY (cont.)



Behavioral Health/High Abuse — 23" General Use - White

SYMMETRY PRODUCT FAMILY

Behavioral Health – 4" Downlight	CM2500 — 4"
Behavioral Health –	CM1976-W — 45"
Overbed	CM1986-W — 23"
Behavioral Health –	CM1978-W — 45"
General Use	CM1988-W — 23"
Behavioral Health –	CM1978-T — 45"
Tunable	CM1988-T — 23"
Overbed	CM1970-W — 45"
Overbed	CM1980-W — 23"
General Use	CM1972-W — 45"
General USE	CM1982-W — 23"
Tunable	CM1972-T — 45"
Tunable	CM1982-T — 23"

See Visalighting.com/Families/Symmetry for more information

FINISHES

Specify color code when ordering. For accurate color matching, individual paint and finish samples are available upon request. For more information about our finishes visit visalighting.com/finishes

Powder Coat Paint Finishes (Standard)

AGGY	Agate Grey	ALGN	Alpine Green	BJBG	Baja Beige	BMAT	Bronze Matte	BRNZ	Bronze	BSIL	Blade Silver	CVBL	Cove Blue
DEOR	Deoro Gold	GLWT	Glacier White	GSIL	Graphite Siver	HRGR	Harbor Grey	JTBK	Jet Black	OCBL	Ocean Blue	SHGR	Shoreline Grey
SBGN	Sagebrush Green	SLGR	Slate Grey	SSTP	Sierra Taupe	TRCN	Terracotta Canyon	TRWT	Traffic White	VBLK	Velvet Black	VNRD	Vineyard Red

This document contains information which is the property of Visa Lighting, and may not, in whole or in part, be duplicated, disclosed, or used for design or manufacturing purposes without the prior written permission of Visa Lighting. ©Visa Lighting. Design Modification Rights Reserved. Visa Lighting reserves the right to change specifications for product improvement without notification.