CM1978-T SYMMETRY™

Behavioral Health/High Abuse - Tunable

U.S. Patent D822.888

VisaLighting.com/products/Symmetry

VISALIGHTING

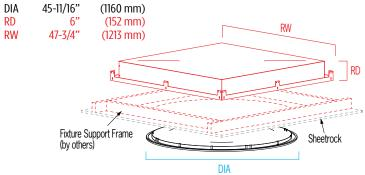
Type: Project: Location:

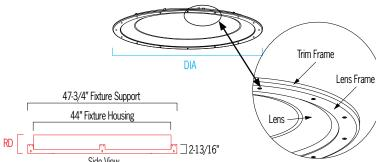




DIMENSIONS

DIA = Diameter RD = Recessed Depth RW = Recessed Width





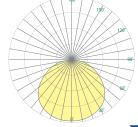
FEATURES

- BAA (Buy American Act) and BABA (Build American, Buy America) compliant
- Integral driver located within the housing and accessible from below the ceiling
- 90+ CRI
- Remote emergency driver
- Two channel tunable control capabilities provides independent control
 of CCT and dimming using two separate 0-10V controllers (by others)
- High Abuse lens and frame features 3/16" thick, high impact clear polycarbonate secured with tamper resistant fasteners; tested to >100 joules impact
- Ligature resistant; sheetrock/drywall installation (see installation instructions), not suited for grid ceiling installation
- Suitable for insulation contact
- Recyclable aluminum housing
- Frosted acrylic lens uniquely formed in a gentle concave profile with graceful, shallow dome in the center (patent pending)
- No VOC powder coat paint
- Antimicrobial finishes (no VOC) on all interior and exterior painted surfaces
- ETL listed for damp locations. Not suited for exterior applications

PHOTOMETRICS

RELATIVE SCALE DRAWING

Door Height = 7'
Ceiling Height = 9'
Silhouette Height = 6'





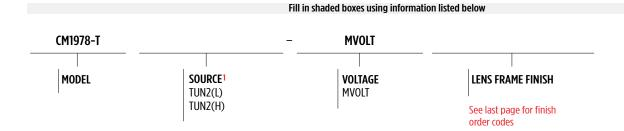




liant ETL Listed

CM1978-T SYMMETRY (cont.)

Behavioral Health/High Abuse - Tunable



SOURCE¹ (Select one)

Dimmable 0-10V to 10%

Minimum 90CRI, within 3-step MacAdam (2700K-6500K)

Source	CCT Range	Delivered Lumens	Power (Watts)		
TUN2(L)	2700K-6500K	2800	27		
TUN2(H)	2700K-6500K	4800	47		

Delivered lumens shown at 3500K. Lumen output may vary slightly at other CCT settings

TM-30 DATA

For TM-30 data please contact us at info@visalighting.com

VC	١١-	Г٨	$\boldsymbol{\Gamma}$	г
W	"	ΙД	1-	-
V	' L	ın	u	ᆫ

MVOLT	120-277V, 50/60 Hz

CM1978-T SYMMETRY™

Behavioral Health/High Abuse - Tunable



SYMMETRY PRODUCT FAMILY

Behavioral Health – 4" Downlight	CM2500 — 4"
Behavioral Health — Overbed	CM1976-W — 45"
	CM1986-W — 23"
Behavioral Health – General Use	CM1978-W — 45"
	CM1988-W — 23"
Behavioral Health – Tunable	CM1978-T — 45"
	CM1988-T — 23"
Overbed	CM1970-W — 45"
	CM1980-W — 23"
General Use	CM1972-W — 45"
	CM1982-W — 23"
Tunable	CM1972-T — 45"
типаріе	CM1982-T — 23"

See Visalighting.com/Families/Symmetry for more information

FINISHES

Specify color code when ordering. For accurate color matching, individual paint and finish samples are available upon request. For more information about our finishes visit visalighting.com/finishes

Powder Coat Paint Finishes (Standard)



This document contains information which is the property of Visa Lighting, and may not, in whole or in part, be duplicated, disclosed, or used for design or manufacturing purposes without the prior written permission of Visa Lighting. U.S. Design Patent #D822,888. ©Visa Lighting. Design Modification Rights Reserved. Visa Lighting reserves the right to change specifications for product improvement without notification.