## CM1982-T SYMMETRY™

### 23" General Use - Tunable

U.S. Patent D822.888

VISA LIGHTING

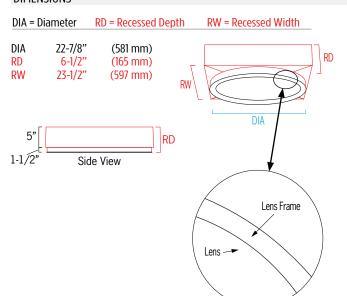
VisaLighting.com/products/Symmetry

Type: Project: Location:





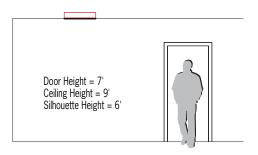
#### **DIMENSIONS**



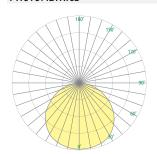
#### **FEATURES**

- BAA (Buy American Act) and BABA (Build American, Buy America) compliant
- Integral driver located within the housing and accessible from below the ceiling
- 90+ CRI
- Remote emergency driver
- Two Channel Tunable control capabilities provides independent control
  of CCT and dimming using two separate 0-10V controllers (by others)
- Suitable for drywall/sheetrock or T-bar grid system (see installation instructions)
- Suitable for insulation contact
- Recyclable aluminum housing
- Frosted acrylic lens uniquely formed in a gentle concave profile with graceful, shallow dome in the center (patent pending)
- No VOC powder coat paint finish
- Antimicrobial finishes (no VOC) on all interior and exterior painted surfaces
- ETL listed for damp locations. Not suited for exterior applications

#### RELATIVE SCALE DRAWING



#### **PHOTOMETRICS**










# CM1982-T SYMMETRY (cont.)

23" General Use - Tunable





#### SOURCE<sup>1</sup> (Select one)

Dimmable 0-10V to 10%

Minimum 90CRI, within 3-step MacAdam (2700K-6500K)

Source	CCT Range	Delivered Lumens	Power (Watts)		
TUN2(L)	2700K-6500K	3000	35		
TUN2(H)	2700K-6500K	5000	63		

Delivered lumens shown at 3500K. Lumen output may vary slightly at other CCT settings

#### OPTION<sup>2</sup> (Multiple selections allowed)

REM Remote emergency driver, 10W output for 90 minutes	
--	--

#### TM-30 DATA

For TM-30 data please contact us at <a href="mailto:info@visalighting.com">info@visalighting.com</a>

#### VOLTAGE

MVOLT	120-277V, 50/60 Hz

# CM1982-T SYMMETRY (cont.)

23" General Use - Tunable



#### SYMMETRY PRODUCT FAMILY

Behavioral Health – 4" Downlight	CM2500 — 4"				
Behavioral Health –	CM1976-W — 45"				
Overbed	CM1986-W — 23"				
Behavioral Health –	CM1978-W — 45"				
General Use	CM1988-W — 23"				
Behavioral Health –	CM1978-T — 45"				
Tunable	CM1988-T — 23"				
Olbd	CM1970-W — 45"				
Overbed	CM1980-W — 23"				
C	CM1972-W — 45"				
General Use	CM1982-W — 23"				
Tunable	CM1972-T — 45"				
iuiiabie	CM1982-T — 23"				

See Visalighting.com/Families/Symmetry for more information

#### **FINISHES**

Specify color code when ordering. For accurate color matching, individual paint and finish samples are available upon request. For more information about our finishes visit visalighting.com/finishes

Powder Coat Paint Finishes (Standard)

AGGY	Agate Grey	ALGN	Alpine Green	BMAT	Bronze Matte	BRNZ	Bronze	BSIL	Blade Silver	CVBL	Cove Blue	DEOR	Deoro Gold
GLWT	Glacier White	GSIL	Graphite Siver	HRGR	Harbor Grey	JTBK	Jet Black	OCBL	Ocean Blue	SHGR	Shoreline Grey	SBGN	Sagebrush Green
SLGR	Slate Grey	SSTP	Sierra Taupe	TRCN	Terracotta Canyon	TRWT	Traffic White	VBLK	Velvet Black	VNRD	Vineyard Red		

This document contains information which is the property of Visa Lighting, and may not, in whole or in part, be duplicated, disclosed, or used for design or manufacturing purposes without the prior written permission of Visa Lighting. ©Visa Lighting. Design Modification Rights Reserved. Visa Lighting reserves the right to change specifications for product improvement without notification.