CM1883-W HARMONY™

US Patent pending

2' x 2' Behavioral & Mental Health, General Use

US Patent D1,065,646

▼ VISA LIGHTING

VisaLighting.com/products/Harmony

Type: _____ Project: _____ Location: _____



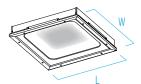


DIMENSIONS

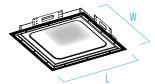
W = Width L = Length WT = Weight

| | Grid Install | SRI Install |
|-----------------|-----------------------------------|------------------|
| W | 23-3/4" (603 mm) 27-1/2" (700 mm) | |
| L | 23-3/4" (603 mm) | 27-1/2" (700 mm) |
| WT (Housing) | 22 lbs (9979 gm) | |
| WT (Driver Box) | < 2.5 lbs (<1134 gm) | |

BHGrid Installation



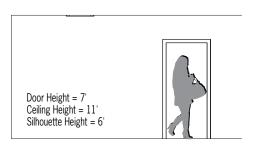
BHSRI Installation







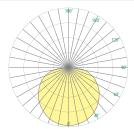
RELATIVE SCALE DRAWING



FEATURES

- BAA (Buy American Act) and BABA (Build American, Buy America) compliant
- High, medium and low lumen output options
- Impact tests performed exceed IK10+ rating over multiple impacts and include ligature resistance testing after each impact
- High abuse lens and frame features 3/16" thick, high impact clear polycarbonate with anti-scratch coating secured with tamper resistant fasteners
- Ligature resistant; sheetrock/drywall installation (see Installation Instructions), not suited for grid ceiling installation
- Driver mounted in a separate enclosure; must be remote mounted (connecttion to fixture by others)
- Diffuser: one piece vacuum formed high transmittance matte white acrylic
- Housing: 14-gauge aluminum body coated in high-reflectance white paint
- Front Bezel: one piece 14-gauge aluminum powder coated in matte white
- Finish: all powder-coated surfaces utilize antimicrobial paint (no VOC)
- Room side of unit is Certified IP65, BHSRI(IP65) installation option only
- Suitable for restricted air flow applications. See Installation Instructions for more information
- Not suitable for Insulation Contact
- ETL listed for damp locations. Not suitable for exterior applications

PHOTOMETRICS











CM1883-W HARMONY (cont.)





EXAMPLE: CM1883-W-L35K(H)-MVOLT-BHSRI

| CM1883-W | | | | |
|----------|---|---|--|--------------------------|
| MODEL | SOURCE ¹ | CIRCUITS-VOLTAGE | INSTALLATION | OPTION |
| CM1883-W | • L30K(H) • L30K(M) • L30K(L) L35K(H) L35K(M) L35K(L) • L40K(H) • L40K(M) | (2C)-120V AMBIENT & READING circuits. Voltage is 120V (2C)-277V AMBIENT & READING circuits. Voltage is 277V | BHSRI BH Casing for Hard Ceiling BHSRI(IP65) BH Casing for Hard Ceiling, IP65 BHGRID BH Casing for standard Plenum Ceiling | CP Chicago Plenum |

SOURCE¹ (Select one)

Dimmable 0–10V to 1%, Minimum 90CRI, within 3–step MacAdam

| Source | ССТ | Delivered Lumens | Power (Watts) |
|---------|-------|------------------|---------------|
| L30K(H) | 3000K | 3500 | 52 |
| L30K(M) | 3000K | 2600 | 38 |
| L30K(L) | 3000K | 1700 | 25 |
| L35K(H) | 3500K | 3600 | 52 |
| L35K(M) | 3500K | 2700 | 38 |
| L35K(L) | 3500K | 1800 | 25 |
| L40K(H) | 4000K | 3600 | 52 |
| L40K(M) | 4000K | 2700 | 38 |
| L40K(L) | 4000K | 1800 | 25 |

LUMEN MAINTENANCE RATING

L85 (reported) >60,000 hrs

Reported Lifetime per IES TM-21

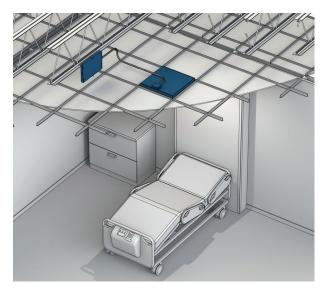
CM1883-W HARMONY (cont.)

2' x 2' Behavioral & Mental Health, General Use

US Patent D1,065,646



REMOTE DRIVER



The slim Remote Driver compartment must be mounted in remote locations such as corridors and wiring closets on the floor or wing of the facility using low voltage wiring.

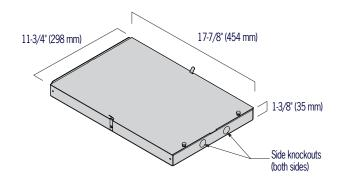


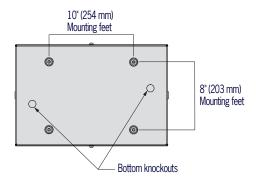
Maximum Recommended Remote Wiring Distance from Remote Driver to Fixture Connection

| | 20 | 3C |
|-------|--------|--------|
| 10AWG | 375 ft | 325 ft |
| 12AWG | 250 ft | 200 ft |
| 14AWG | 150 ft | 125 ft |
| 16AWG | 75 ft | 75 ft |
| 18AWG | 50 ft | 50 ft |
| 20AWG | 25 ft | 25 ft |
| | | |

Top mounted 4x4 J-box included with remote driver Wiring by others

DRIVER BOX INFORMATION





CM1883-W HARMONY (cont.)

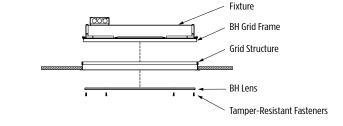
2' x 2' Behavioral & Mental Health, General Use



INSTALLATION INFORMATION

Grid Installation BHGrid Detail 23 3/4" (603 mm) 23 3/4" (603 mm)



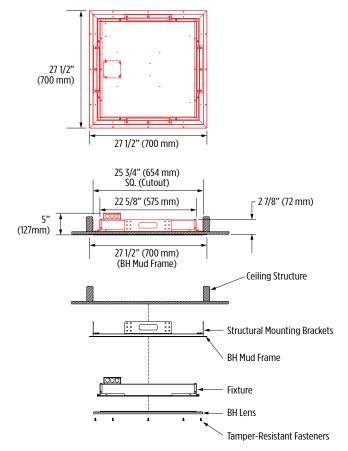


HARMONY PRODUCT FAMILY

| General Use | 2'x2' | • CM1882-W |
|---|-------|------------|
| delleral ose | 2'x4' | • CM1886-W |
| Comerci lice Tumphie | 2'x2' | • CM1882-T |
| General Use Tunable | 2'x4' | • CM1886-T |
| Overbed | 2'x2' | • CM1881-W |
| | 2'x4' | • CM1885-W |
| High Abuse/ Behavioral Health Overbed | 2'x2' | • CM1883-W |
| | 2'x4' | • CM1887-W |
| High Abuse/ | 2'x2' | • CM1884-W |
| Behavioral Health General Use | 2'x4' | • CM1888-W |
| High Abuse/ | 2'x2' | • CM1884-T |
| Behavioral Health General Use Tunable | 2'x4' | • CM1888-T |

See <u>VisaLighting.com/products/Harmony</u> for more information

Sheetrock Installation BHSRI & BHSRI(IP65) Detail



SUGGESTED VARIATIONS

- Alternate dimming control compatibility
- Custom colors for lens frame
- Custom light output