OW2402 SASS™

Cylindrical



Visalighting.com/products/Sass

Project: Location: Type:





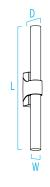
DIMENSIONS

Depth is measured from wall to front of fixture

W = Width H = Height D = Depth

W 2-1/2" (64 mm) 22" (559 mm) Н D (102 mm)

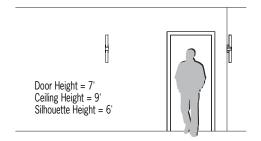
For mullion mounting, minimum required mullion width is 2-1/2"



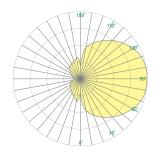
FEATURES

- Integral (unless RMD option is selected) high power factor electronic driver
- 90+ CRI
- IP65 rated
- Vertical or horizontal mounting
- Bracket mounting system simplifies installation and maintenance
- Surface mount to 2x4 junction box or window mullion. Mullion mount requires RMD option and minimum 2.5" mullion. Optional junction box cover (JBC) available for 4x4 junction box
- Tamper resistant fasteners
- Frosted 1/4" high impact grade acrylic (non-matte finish on end cap)
- No VOC powder coat paint finish
- ETL listed for wet location

RELATIVE SCALE DRAWING



PHOTOMETRICS

















$\begin{array}{c} OW2402 \; SASS \; (cont.) \\ Cylindrical \end{array}$



Fill in shaded boxes using information listed below 0W2402 **MVOLT** OPTION(S)² SOURCE¹ MODEL **VOLTAGE FINISH** NOJBC • L30K MVOLT L35K See last page JBC for finish • L40K RMD order codes XPS

SOURCE¹ (Select one)

Dimmable 0-10V to 1%, Minimum 90CRI, within 3-step MacAdam

SOURCE	ССТ	Delivered Lumens	Power (Watts)
• L30K	3000K	520	13
L35K	3500K	520	13
• L40K	4000K	520	13

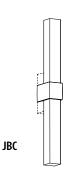
VOLTAGE

MVOLT	120-277V, 50/60 Hz
-------	--------------------

OPTIONS² (Multiple Selections Allowed)

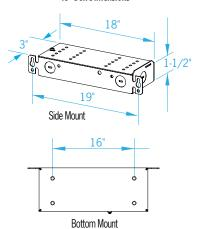
▲ Option availability may be interdependent with Other Options

N	OJBC	Mounting plate used when not mounting over standard junction box	
JE	ВС	Adaptor plate and decorative cover for 4x4 octagonal or square junction box. (When the JBC version is selected, the fixture depth is 4.25". The JBC version is not ADA.) Finish matches canopy and housing	
RI	MD	Remote mounted power supply (required for mullion mount)	
XI	PS	Express 10 day shipping. Items marked with a bullet (•) are not available with XPS	

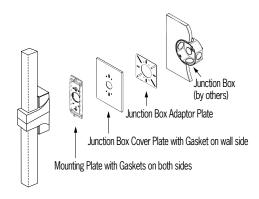


REMOTE DRIVER (RMD OPTION) ENCLOSURE

18" Box Dimensions



JUNCTION BOX COVER (JBC OPTION) MOUNTING DETAIL



OW2402 SASS (cont.) Cylindrical



SASS PRODUCT FAMILY

- 0W2400 Rectilinear
- 0W2402 Cylindrical

See <u>Visalighting.com/products/Sass</u> for more information

SUGGESTED VARIATIONS

- 2700K
- · Adaptive collar for column mounting

FINISHES

Specify color code when ordering. For accurate color matching, individual paint and finish samples are <u>available upon request</u>. For more information about our finishes visit <u>visalighting.com/finishes</u>

Powder Coat Paint Finishes (Standard)

