SEQUENCE™

CP2052/CP2054/CP2056/CP2058/CP2060/CP2062 Indoor pendants — 12" Diameter



VisaLighting.com/products/Sequence

Type: Project: Location:







DIMENSIONS 1, 6

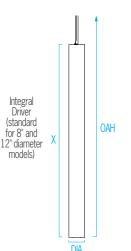
OAH is the distance (in inches) from the bottom of the fixture to the ceiling plane. Example - OAH(192) indicates an overall fixture height of 192"

DIA = Diameter OAH = Overall Height X = Body Height WT = Weight

	CP2052	CP2054	CP2056	CP2058	CP2060	CP2062		
DIA	12" (305 mm)							
Standard OAH	192" (4877 mm)							
X with white LED source	25" (635 mm)	36" (914 mm)	47" (1194 mm)	58" (1473 mm)	69" (1753 mm)	91" (2311 mm)		
X with RGB source	21" (533 mm)	33" (838 mm)	45" (1143 mm)	63" (1600 mm)	69" (1753 mm)	93-1/8" (2365 mm)		
WT	14 lbs	21 lbs	30 lbs	39 lbs	45 lbs	56 lbs		

CP2060 & CP2062 - STRUCTURAL BLOCKING REQUIRED

Door Height = 7' Ceiling Height = 18' Silhouette Height = 6'



FEATURES

- BAA (Buy American Act) and BABA (Build American, Buy America) compliant
- Integral driver
- Modular design for replacement of LED source and driver
- Color changing RGB LED is DMX-512 compatible (controls by others), See DMX detail
- Optional LED downlight, 0-10V dimmable (controls by others), with Narrow, Medium or Wide optical distribution
- Power cord is white; cable is stainless steel
- Canopy/Cable/Cord can be shipped ahead to speed installation
- Matte white acrylic cylinder body
- No VOC powder coat paint finish
- ETL listed for damp locations









800-788-VISA VisaLighting.com Page 1

SEQUENCE (cont.)

CP2052/CP2054/CP2056/CP2058/CP2060/CP2062

Indoor pendants — 12" Diameter



Fill in shaded boxes using information listed below

MUOIT

			- MVOLI				
			. 1				.
MODEL¹ CP2052	BODYLIGHT ² •L30K	DOWNLIGHT ³ (Optional)	VOLTAGE MVOLT	DOWNLIGHT OPTICS ⁴	CANOPY FINISH	OPTION ⁵ XPS	OAH ⁶
CP2052 CP2054 CP2056 CP2058 CP2060 CP2062	L35K •L40K •RGB	•L30K L35K •L40K	PIVOLI	(Optional) MED NRW WIDE	See last page for finish order codes	XPS available on models CP2052, CP2054, and CP2056 only	See page
See page 1				Fixture bottom is solid if no downlight is specified			

BODYLIGHT SOURCE² (Select one)

CP2060 & CP2062 - STRUCTURAL BLOCKING REQUIRED

Dimmable 0-10V to 1%, Minimum 85CRI, within 3-step MacAdam

		CP2052		CP2054		CP2056		CP2058		CP2060		CP2062	
Source	ССТ	Delivered Lumens	Power/ Watts										
• L30K	3000K	4500		8000		10300		13700		16000		21800	
L35K	3500K	4500	48	0000	0.0	10300	110	15/00	147	10000	172	21000	233
• L40K	4000K	4600		8200	86	10600		14100		16500		22400	
• RGB			24				56		79		87		118

Bodylight and downlight are separately switched and controlled/dimmed

DOWNLIGHT SOURCE³

Fixture bottom is solid if no downlight is specified

		CP2052/	CP2054	CP2056/CP2058/CP2060/CP2062			
Source	ССТ	Delivered Lumens	Power/ Watts	Delivered Lumens	Power/Watts		
• L30K	3000K	1800		2700			
L35K	3500K	1800	18	2800	28		
• L40K	4000K	1900		2800			

DOWNLIGHT OPTICS4

For downlight only

MED	48° Beam		
NRW	34° Beam		
WIDE	84° Beam		

DOWNLIGHT DETAIL

Rim and Bezel are Painted White



VOLTAGE

MVOLT	120-277V, 50/60 Hz

BODYLIGHT LUMEN MAINTENANCE RATING

L80 (reported) | >60,000 hrs

DOWNLIGHT LUMEN MAINTENANCE RATING

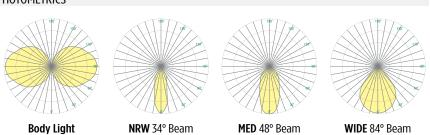
L80 (reported) | >55,000 hrs

OPTION⁵

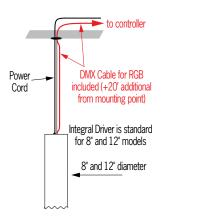
XPS

Express 10 day shipping. Items marked with a bullet (•) are not available with XPS. XPS available on models CP2052, CP2054 and CP2056 only

PHOTOMETRICS



DMX DETAIL



SEQUENCE (cont.) CP2052/CP2054/CP2056/CP2058/CP2060/CP2062 Indoor pendants — 12" Diameter



SEQUENCE PRODUCT FAMILY

Outdoor	4" Diameter	• OP2232, OP2233, OP2234		
Catenary	8" Diameter	• OP2262, OP2263, OP2264		
Outdoor Cord	4" Diameter	• OP2222, OP2223, OP2224		
and Cable	8" Diameter	• OP2252, OP2253, OP2254		
Outdoor Cham	4" Diameter	• OP2242, OP2243, OP2244		
Outdoor Stem	8" Diameter	• OP2272, OP2273, OP2274		
	4" Diameter	• CP2020, CP2022, CP2024, CP2026, CP2028, CP2030		
Indoor Pendants	8" Diameter	• CP2036, CP2038, CP2040, CP2042, CP2044, CP2046		
Wall Crance	12" Diameter	• CP2052, CP2054, CP2056, CP2058, CP2060, CP2062		
	Indoor	• CB5201, CB5203		
Wall Sconce	Outdoor	• 0W5201, 0W5203		

STRUCTURAL BLOCKING DETAIL



CP2060 & CP2062 - STRUCTURAL BLOCKING REQUIRED

SUGGESTED VARIATIONS

- · Remote driver
- Custom colors

See Visalighting.com/Families/Sequence for more information

FINISHES

Specify color code when ordering. For accurate color matching, individual paint and finish samples are <u>available upon request</u>. For more information about our finishes visit <u>visalighting.com/finishes</u>

Powder Coat Paint Finishes (Standard)



This document contains information which is the property of Visa Lighting, and may not, in whole or in part, be duplicated, disclosed, or used for design or manufacturing purposes without the prior written permission of Visa Lighting. ©Visa Lighting. Design Modification Rights Reserved. Visa Lighting reserves the right to change specifications for product improvement without notification.